

Si APD

S12023 series, etc.

Low bias operation, for 800 nm band

These are 800 nm band near-infrared Si APDs that can operate at low voltages, 200 V or less. They are suitable for applications such as FSO (free space optics) and optical rangefinders.

	F	ea	tu	r	es	

- **■** Stable operation at low bias
- **→** High-speed response
- → High sensitivity and low noise

- Applications

- ⇒ FSO
- Optical rangefinders

Structure / Absolute maximum ratings

			Effective	Absolute maximum ratings					
Type no.	Dimensional outline/Window material* ¹	Package	photosensitive area size*2	Operating temperature Topr	Storage temperature Tstg	Soldering conditions			
			(mm)	(°C)	(°C)				
S12023-02	(1)/K		φ0.2						
S12023-05	(1)/K					250.05			
S12051	(2)/L	TO-18	φ0.5						
S12086	(3)/L	10-18							
S12023-10	(1)/K		11.0	-20 to +85	-55 to +125	260 °C or less, within 10 s			
S12023-10A*3	(1)/K		φ1.0			WITHIN 10 S			
S3884	(4)/K	TO F	φ1.5						
S2384	(5)/K		φ3.0						
S2385	(6)/K	TO-8	φ5.0						

Note: Exceeding the absolute maximum ratings even momentarily may cause a drop in product quality. Always be sure to use the product within the absolute maximum ratings.

- *1: K=borosilicate glass, L=lens type borosilicate glass
- *2: Photosensitive area in which a typical gain can be obtained
- *3: This is a variant of the S12023-10 in which the device chip is light-shielded by aluminum layer except for the photosensitive area.

■ Electrical and optical characteristics (Typ. Ta=25 °C, unless otherwise noted)

Type no.	Spectral response range λ	Peak* ⁴ sensitivity wavelength λp	M=I	Quantum efficiency QE M=1 λ=800 nm	volt	down age BR 00 μΑ	Temp. co- efficient of VBR	curi	nrk* ⁴ rent D	Cutoff*4 frequency fc RL=50 Ω	Terminal*4 capacitance Ct	Excess*4 noise figure x	Gain M λ=800 nm
					Тур.	Max.		, , ,	Max.			λ=800 nm	
	(nm)	(nm)	(A/W)	(%)	(V)	(V)	(V/°C)	(nA)	(nA)	(MHz)	(pF)		
S12023-02								0.05	0.5	1000	1		
S12023-05													
S12051								0.1	1	900	2		
S12086	400 +-												100
S12023-10	400 to 1000	800	0.5	75	150	200	0.65	0.2	2	600	6	0.3	
S12023-10A*3	1000							0.2	2	600	6		
S3884								0.5	5	400	10		
S2384								1	10	120	40		60
S2385								3	30	40	95		40

^{*4:} Values measured at a gain listed in the characteristics table

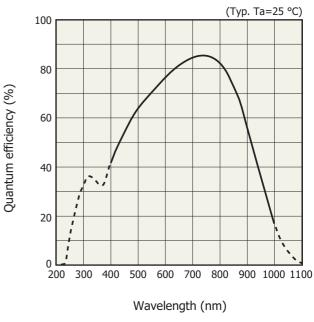
Note: Breakdown voltage can be specified by using the suffix of type number as examples shown below.

S12023-02-01: 80 to 120 V S12023-02-02: 120 to 160 V S12023-02-03: 160 to 200 V

Spectral response

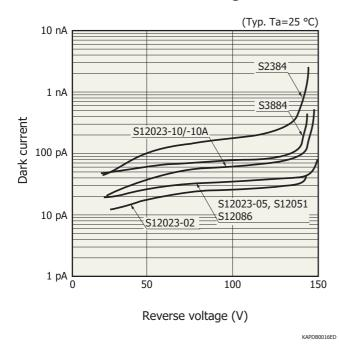
(Typ. Ta=25 °C, M at 800 nm) 50 40 30 20 200 300 400 500 600 700 800 900 1000 1100 Wavelength (nm)

- Quantum efficiency vs. wavelength

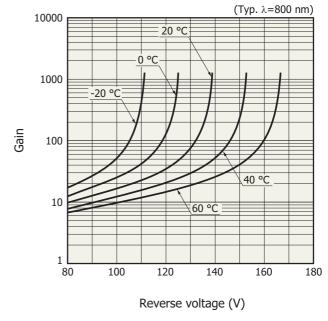


KAPDB0021EB

Dark current vs. reverse voltage

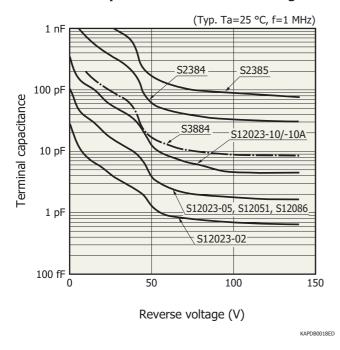


- Gain vs. reverse voltage

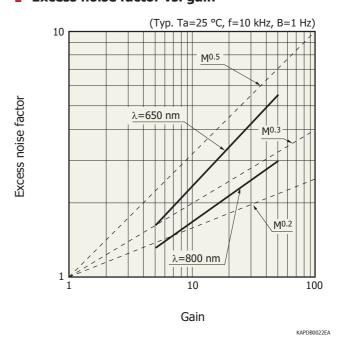


KAPDB0017EC

Terminal capacitance vs. reverse voltage

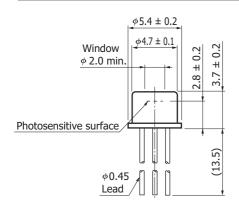


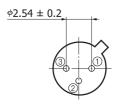
Excess noise factor vs. gain



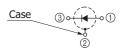
Dimensional outlines (unit: mm)

(1) S12023-02/-05/-10/-10A





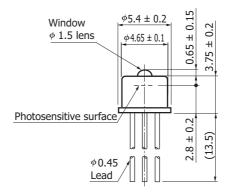
Distance from photosensitive area center to cap center $-0.2 \le X \le +0.2$ $-0.2 \le Y \le +0.2$

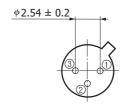


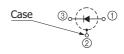
The glass window may extend a maximum of 0.2 mm above the upper surface of the cap.

KAPDA0136EB

(2) S12051





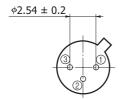


Distance from photosensitive area center to cap center $-0.2 \le X \le +0.2$ $-0.2 \le Y \le +0.2$

KAPDA0018EC

(3) S12086

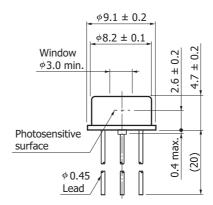
2.8 ± 0.2 2.8 ± 0.2 4.5 ± 0.2 4.5 ± 0.2 2.15 ± 0.3

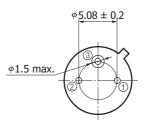


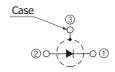


Distance from photosensitive area center to cap center $-0.2 \le X \le +0.2$ $-0.2 \le Y \le +0.2$

(4) S3884



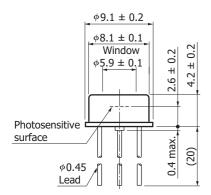


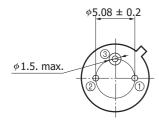


Distance from photosensitive area center to cap center $-0.3 \le X \le +0.3$ $-0.3 \le Y \le +0.3$

KAPDA0011EC

(5) S2384



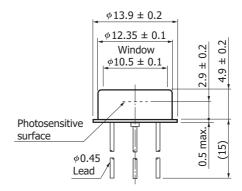


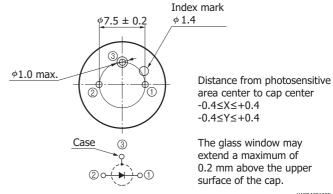
Distance from photosensitive area center to cap center $-0.3 \le X \le +0.3$ $-0.3 \le Y \le +0.3$

The glass window may extend a maximum of 0.2 mm above the upper surface of the cap.

KAPDA0012EC

(6) S2385





KAPDA0013E

Replacements for previous products

Previous product (listed on the previous datasheet)*	Replacement (listed on this datasheet)
S2381	S12023-02
S2382	S12023-05
S5139	S12051
S8611	S12086
S2383	S12023-10
S2383-10	S12023-10A

^{*} Products that have been removed from this datasheet

Si APD

S12023 series, etc.

Related information

www.hamamatsu.com/sp/ssd/doc_en.html

- Precautions
- · Disclaimer
- · Metal, ceramic, plastic package products
- Technical information
- · Si APD

Information described in this material is current as of April 2018.

Product specifications are subject to change without prior notice due to improvements or other reasons. This document has been carefully prepared and the information contained is believed to be accurate. In rare cases, however, there may be inaccuracies such as text errors. Before using these products, always contact us for the delivery specification sheet to check the latest specifications.

The product warranty is valid for one year after delivery and is limited to product repair or replacement for defects discovered and reported to us within that one year period. However, even if within the warranty period we accept absolutely no liability for any loss caused by natural disasters or improper product use. Copying or reprinting the contents described in this material in whole or in part is prohibited without our prior permission.

AMAMATSU

www.hamamatsu.com

HAMAMATSU PHOTONICS K.K., Solid State Division

HAMAMATSU PHOTONICS K.K., Solid State Division

1126-1 Ichino-cho, Higashi-ku, Hamamatsu City, 435-8558 Japan, Telephone: (81) 53-434-3311, Fax: (81) 53-434-5184

U.S.A.: Hamamatsu Corporation: 360 Foothill Road, Bridgewater, N.J. 08807, U.S.A., Telephone: (1) 908-231-960, Fax: (1) 908-231-1218, E-mail: usa@hamamatsu.com

Germany: Hamamatsu Photonics Deutschland GmbH: Arzbergerstr. 10, D-82211 Herrsching am Ammersee, Germany, Telephone: (49) 8152-375-0, Fax: (49) 8152-265-8, E-mail: info@hamamatsu.de

France: Hamamatsu Photonics France S.A.R.L.: 19, Rue du Saule Trapu, Parc du Moulin de Massy, 91882 Massy, Cedex, France, Telephone: 33-(1) 69 53 71 00, Fax: 33-(1) 69 53 71 10, E-mail: infos@hamamatsu.fr

United Kingdom: Hamamatsu Photonics Norden AB: Torshamnsgatan 35 16440 Kista, Sweden, Telephone: (46)8-509 031 00, Fax: (46)8-509 031 01, E-mail: info@hamamatsu.se

Italy: Hamamatsu Photonics Italia S.f.l.: Strada della Moia, 1 int. 6, 20020 Arese (Milano), Italy, Telephone: (39)02-93 58 17 33, Fax: (39)02-93 58 17 41, E-mail: info@hamamatsu.it

China: Hamamatsu Photonics (China) Co., Ltd.: B1201, Jiaming Center, No.27 Dongsanhuan Beilu, Chaoyang District, Beijing 100020, China, Telephone: (86) 10-6586-6006, Fax: (86) 10-6586-2866, E-mail: hpc@hamamatsu.com.cn

Taiwan: Hamamatsu Photonics Taiwan Co., Ltd.: 8F-3, No. 158, Section2, Gongdao 5th Road, East District, Hsinchu, 300, Taiwan R.O.C. Telephone: (886)03-659-0080, Fax: (886)03-659-0081, E-mail: info@hamamatsu.com.tw